



Denials of Service Logged as Program Restrictions

Family Temporary Shelter Providers

April 29, 2025

What's Changing



What's Changing

Denials of Service (DoS) will be entered under Program Restrictions



Entered on exit screen



Entered under *Program*Restrictions section on sidebar



Checked reports for eligibility



System checks eligibility



Reports based on exit screen



Reports based on *Program Restrictions*



Immediate Denial of Service Workflow

*On Exit Screen:
Exit Reason is still
Rule Violation



Exit guest from program and bed/unit



Record DoS under Program Restrictions



Non-Immediate Denial of Service Workflow



Record rule violation as a service



Guest reaches maximum number of rule violations



Exit guest from program and bed/unit



Record DoS under Program Restrictions

*Optional

*On Exit Screen-*On Exit Screen-*Still Screen-*On Exit Screen-*Still S

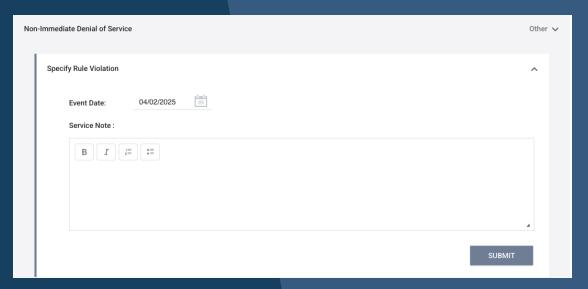


Workflow in ONE



Rule Violation: Non-Immediate DoS Services

- Can use service to track non-immediate rule violations
- Log date of the rule violation & notes
- Optional, but populates useful reports in ONE (visible to you and HSH)



Only used to track rule violations. It is <u>not</u> the issuance of a DOS



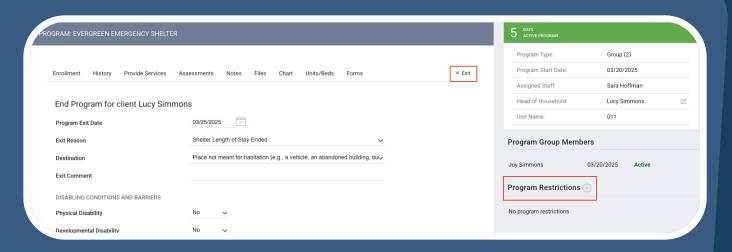
Exit Reason

Exit Reason should still be Rule Violation

Enro	llment History Provide Services	Assessments Notes Files Units/Beds Forms	,
En	d Program for client Tanya Ando	erson	
Pro	gram Exit Date	03/04/2025	
Exit	Reason	Rule Violation	~
Des	tination	Select	~
		Exit Reason. After you click Save & Close at the bottom of this page, a	add a Program Restriction
eminder to enter param Restriction er saving the exit			

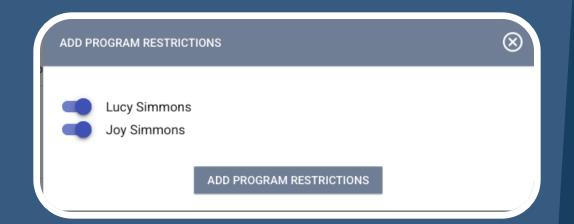


Enter Program Restriction

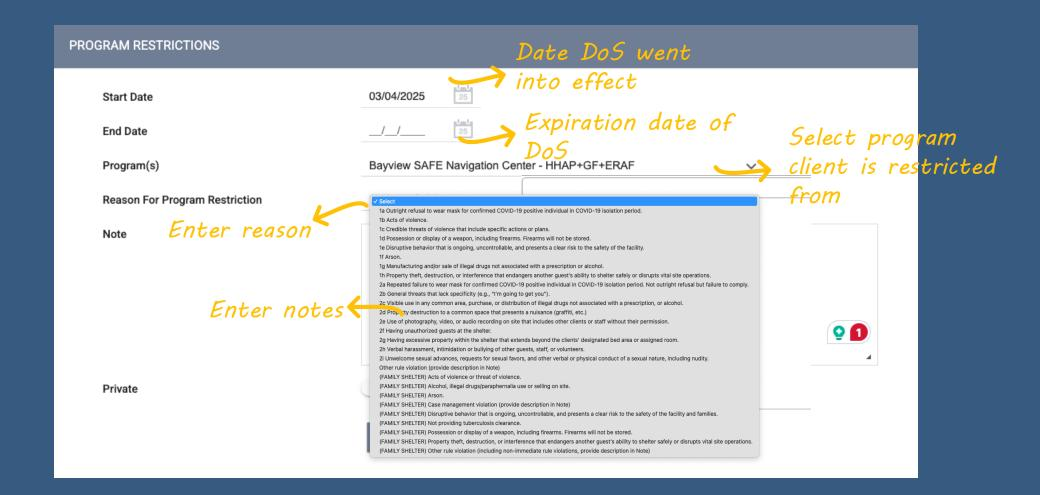


- Enter Denial of Service as a Program Restriction
- Found on the right sidebar of exit screen
- Can also be found under Notes Tab
- Toggle on/off household members

A restriction will be created for each household member



Program Restriction





devel.clarityhs.com says

You are about to create a permanent program restriction for this client. Please click OK to continue, or Cancel to add an end date.

Cancel

OK

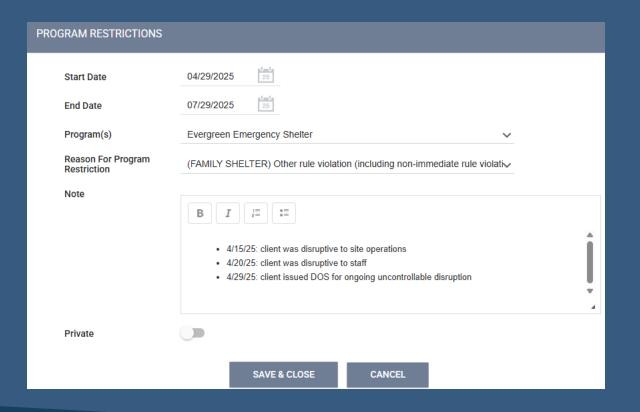
Permanent DOS: End Date Warning

- End date should be left blank for permanent DoS
- Warning appears if the end date is left blank
- Click Ok to continue



Special Note on Non-Immediate DOS

- Reason: Other rule violation (could also be Case management violation)
- Include information in the Note on: rules violated and dates
 - Important for documentation

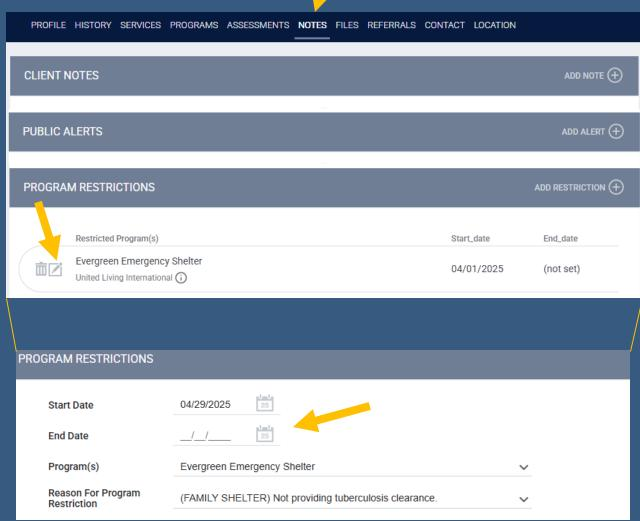




Special Note on TB Test DOS

1

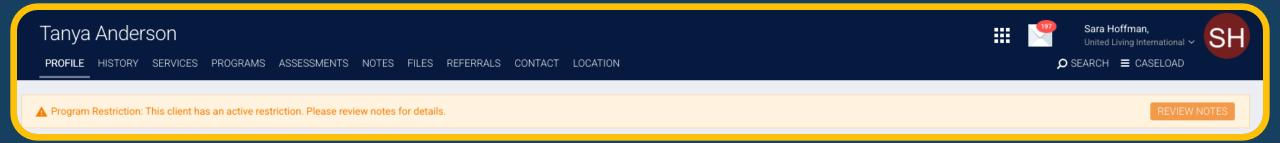
- Reason: Not providing tuberculosis clearance
- If client returns with TB clearance, add an End Date on the Program Restriction
 - Otherwise, you will be unable to reenroll the client in the program





Alert Banner

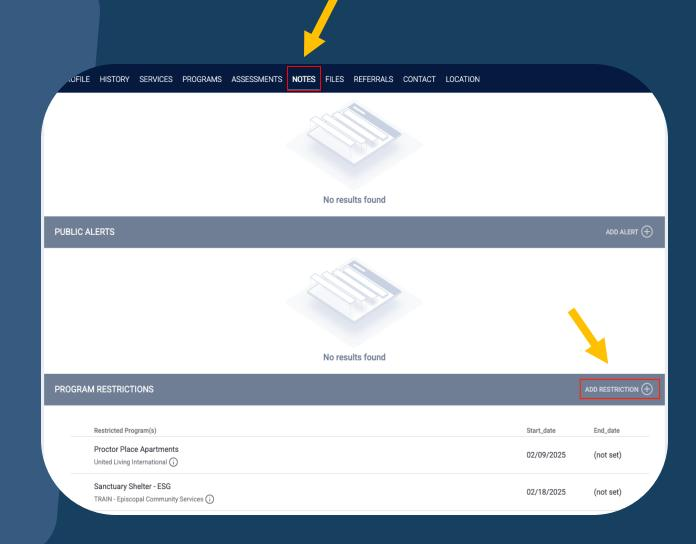
- Alerts are visible for restrictions entered only by your agency
- Shows on Profile Screen and under Programs Tab
- Click Review Notes to view details





Optional: Notes Tab

- Restrictions can be entered under Notes Tab
- View history of restrictions



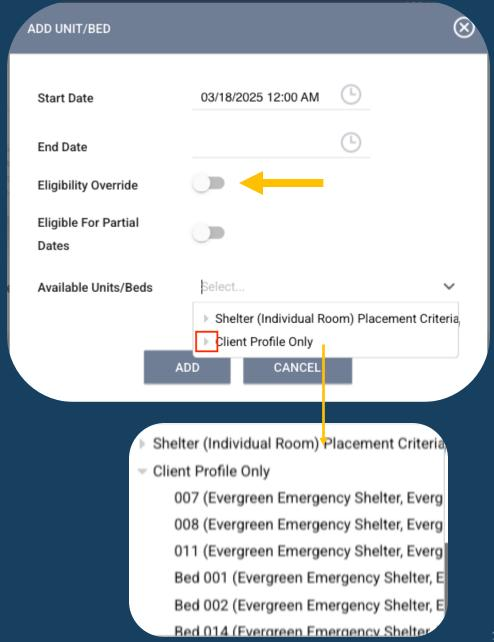


Unit/Bed Transfer Change



Unit/Bed Transfers

- End stay in current unit/bed
- Add client to new unit/bed
- *New* Click on Eligibility Override or select
 Client Profile when selecting new unit or bed





Reports



Family Denial of **Service Report**

Clients with an active denial of service





Family Denial of Service Report

- Located under the on the Data Analysis tab
- Under your agency-specific folder



Next Steps



Go live with new workflow on May 1



Stop using the DOS Service when issuing a DOS



Start entering Program Restrictions when issuing a DOS



Updated Tipsheets: onesf.bitfocus.com/temporary-shelter





Training Materials on ONE System Help Site: https://onesf.bitfocus.com/temporary-shelter

Immediate support for the next week:

Email the local Sys Admin team @ onesf-admin@bitfocus.com

Ongoing support and questions

Contact the Bitfocus Help Desk @ onesf@bitfocus.com





Questions?

